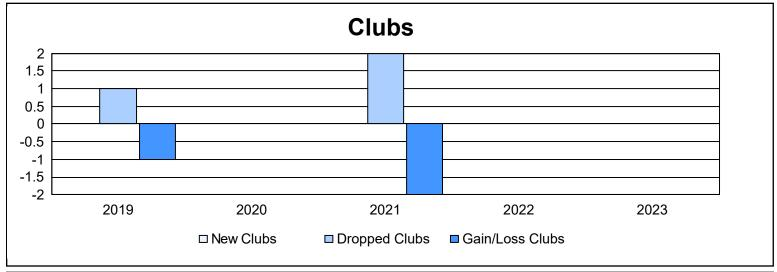
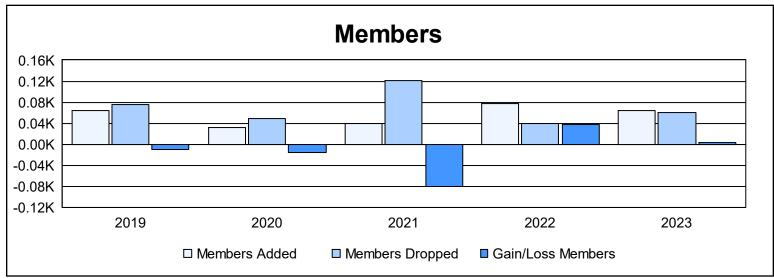
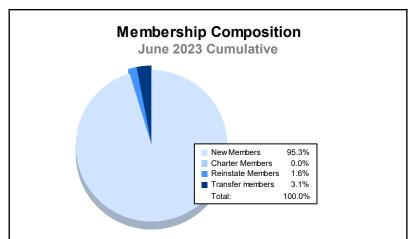
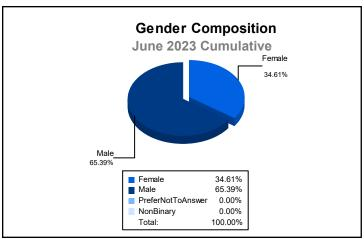
District 14 J As of June 2023 Cumulative

Year	New Clubs	Dropped Clubs	Gain/ Loss Clubs	New Members	Charter Members	Reinstate Members	Transfer Members	Total Member Added	Total Members Dropped	Gain/ Loss Members
2018-2019	0	1	-1	59	0	4	1	64	75	-11
2019-2020	0	0	0	32	0	0	0	32	48	-16
2020-2021	0	2	-2	34	0	3	3	40	121	-81
2021-2022	0	0	0	58	0	18	1	77	39	38
2022-2023	0	0	0	61	0	1	2	64	61	3
Average	0	1	-1	49	0	5	1	55	69	-13









MBR0065 Page 2 of 2 5/10/2024 0:27:03PM